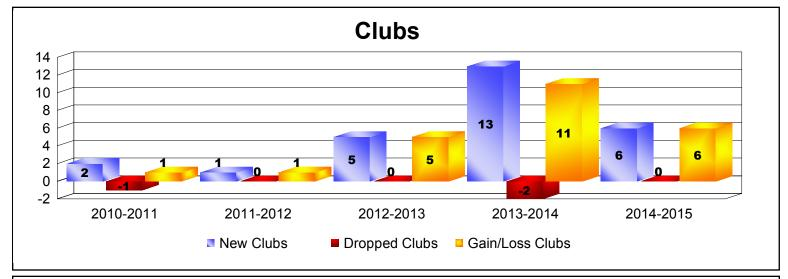
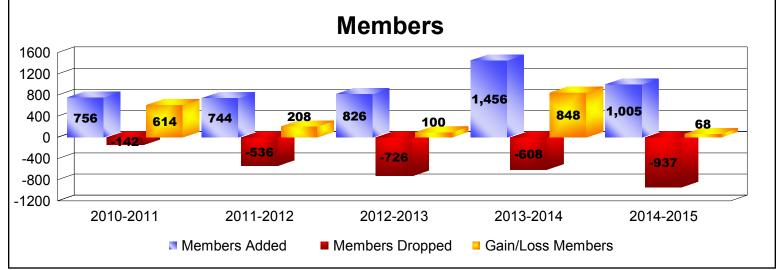
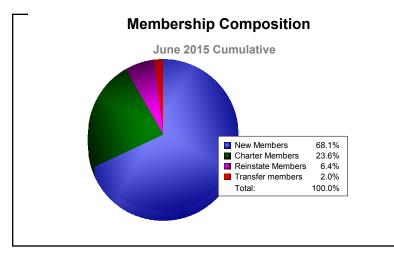
District 300 A2

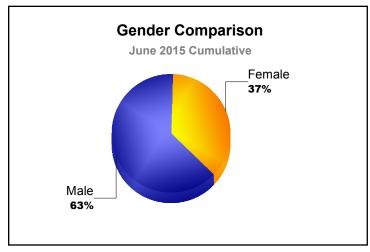
As of June 2015 Cumulative

Year	New Clubs	Dropped Clubs	Gain/ Loss Clubs	New Members	Charter Members	Reinstate Members	Transfer Members	Total Member Added	Total Members Dropped	Gain/ Loss Members
2010-2011	2	-1	1	591	111	42	12	756	-142	614
2011-2012	1	0	1	618	31	87	8	744	-536	208
2012-2013	5	0	5	567	163	82	14	826	-726	100
2013-2014	13	-2	11	867	534	40	15	1456	-608	848
2014-2015	6	0	6	684	237	64	20	1005	-937	68
Average	5	-1	5	665	215	63	14	957	-590	368









MBR0065 Page 1 of 1 7/23/2015 9:09:23AM